Bulk Fill Station Instructions

Applying or Accepting an Invitation to Apply

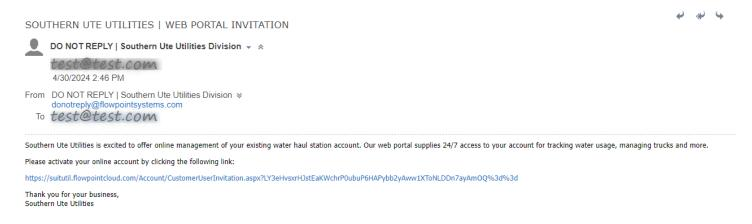
Southern Ute Utilities Division in FlowPoint Water+

Accepting an invitation to enroll to an existing account

This applies only to Industrial & Commercial customers.

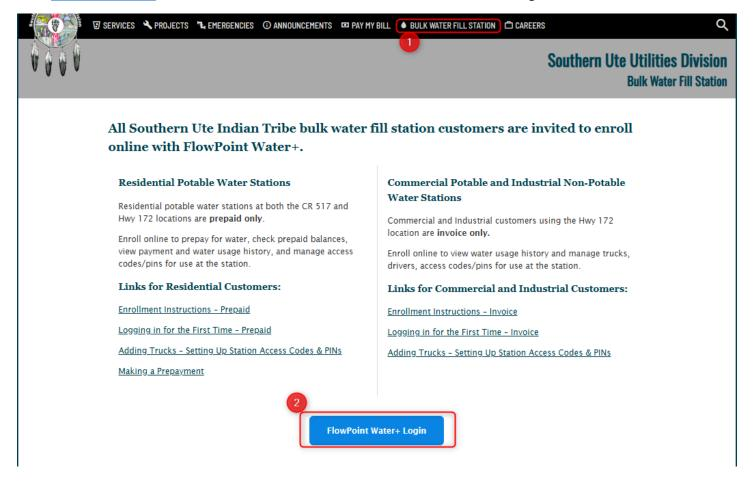
If you applied in the office or had an account prior to FlowPoint Water+, the Utilities staff will invite you to enroll online. You will receive an email like the sample below.

Please click on the link and follow the instructions to enroll.



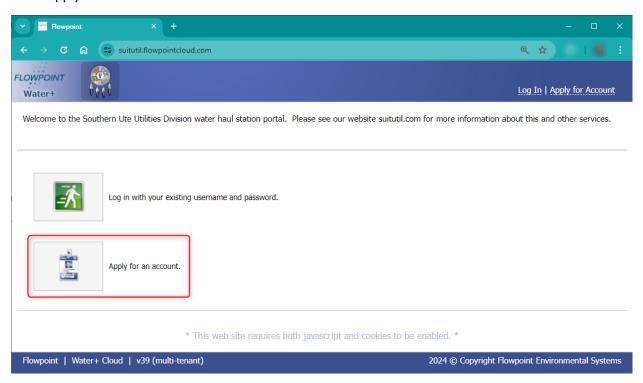
Applying for a new account

From www.suitutil.com, click "Bulk Water Fill Stations", click the "FlowPoint Water+ Login" button



Bulk Fill Station Instructions

Click "Apply for an Account"



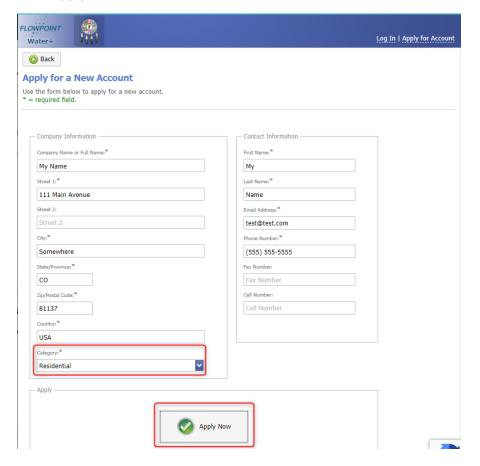
Fill in the required fields. The company/full name may be the same as the primary contact information.

Make sure to choose the proper Category, selecting from:

Commercial - Potable

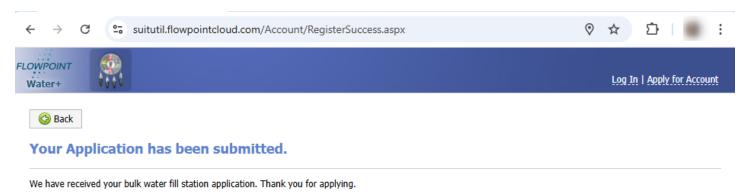
Industrial - Non-Potable

Click "Apply Now"



Bulk Fill Station Instructions

Follow the on-screen instructions:



Residential Prepay Customers

You will receive an email immediately. Please follow the instructions to confirm your account and login.

For instructions on how to make prepaid payments and how to setup your station access code & PIN, please visit suitutil.com/bulk-water-fill-station or Click Here

Industrial and Commercial Customers

You are required to pay an annual water haul permit fee prior to accessing your account and login. Please proceed to the Southern Ute Utilities Division administrative office at your convenience. Office hours are Monday-Friday from 8:00AM - 5:00PM.

For instructions on how to manage your trucks & drivers and how to setup your station access codes & PINs, please visit suitutil.com/bulk-water-fill-station or Click Here